

PIERER Mobility AG

The leading European powered two-wheeler group

Key Financials Business Year 2022

28 March 2023

PASSION AND PERFORMANCE IN EVERYTHING WE DO.





Disclaimer

This document is for information purposes only and shall not be treated as giving any investment advice and/or recommendation whatsoever. This presentation and any information (written or oral) provided to you does not constitute an offer of securities, nor a solicitation for an offer of securities, nor a prospectus or advertisement or a marketing or sales activity for such securities. This presentation is not directed to, or intended for distribution to or use by, any person or entity that is a citizen or resident or located in any locality, state, country or other jurisdiction where such distribution or use would be contrary to law or regulation or which would require any registration or licensing within such jurisdiction.

The shares of PIERER Mobility AG (the "Company") have not been registered under the U.S. Securities Act of 1933 (the "Securities Act") nor in Canada, U.K. or Japan. No securities may be offered or sold in the United States or in any other jurisdiction, which requires registration or qualification. These materials must not be copied or otherwise distributed to "U.S. persons" (according to the definition under Regulation S of the Securities Act as amended from time to time) or publications with general circulation in the United States. The circulation of this document may be restricted or prohibited in certain jurisdictions.

For the United Kingdom: This presentation and related material (these "Materials") are for distribution only to persons who are members of PIERER Mobility AG falling within Article 43(2) of the Financial Services and Markets Act 2000 (Financial Promotion) Order 2005 (as amended, the "Financial Promotion Order") or who (i) have professional experience in matters relating to investments falling within Article 19(5) of the Financial Promotion Order), (ii) are persons falling within Article 49(2)(a) to (d) ("high net worth companies, unincorporated associations etc.") of the Financial Promotion Order, (iii) are outside the United Kingdom, or (iv) are persons to whom an invitation or inducement to engage in investment activity (within the meaning of section 21 of the Financial Services and Markets Act 2000) in connection with the issue or sale of any securities may otherwise lawfully be communicated or caused to be communicated (all such persons together being referred to as "relevant persons"). These Materials are directed only at relevant persons and must not be acted on or relied on by persons who are not relevant persons. Any investment or investment activity to which these Materials relate is available only to relevant persons and will be engaged in only with relevant persons.

Certain statements contained herein may be statements of future expectations and other forward-looking statements, which are based on management's current views and assumptions and involve known and unknown risks and uncertainties that could cause actual results, performance or events to differ materially from those expressed or implied in such statements. In addition to statements which are forward-looking by reason of context, words such as "may", "will", "should", "expects", "plans", "intends", "anticipates", "believes", "estimates", "predicts", "potential", or "continue" and similar expressions typically identify forward-looking statements.

By their nature, forward-looking statements involve known and unknown risks and uncertainties because they relate to events and depend on circumstances that may or may not occur in the future. As such, no forward-looking statement can be guaranteed. Undue reliance should not be placed on these forward-looking statements. Many factors could cause our results of operations, financial condition, liquidity, and the development of the industries in which we compete, to differ materially from those expressed or implied by the forward-looking statements contained herein.

Subject to applicable securities law requirements, we disclaim any intention or obligation to update or revise any forward-looking statements set forth herein, whether as a result of new information, future events or otherwise.

We have exercised utmost diligence in the preparation of this presentation. However, rounding, transmission, printing, and typographical errors cannot be ruled out. We are not responsible or liable for any omissions, errors or subsequent changes which have not been reflected herein and we accept no liability whatsoever for any loss or damage howsoever arising from any use of this document or its content or third-party data or otherwise arising in connection therewith.

The contents of this presentation are confidential and may not be copied, distributed, published or reproduced in whole or in part, or disclosed or distributed by recipients to any other person.

In receiving any information relating to the Company and its group, including information in this presentation, you will be deemed to have represented and agreed for the benefit of the Company (i) that you will only use such information for the purposes of discussions with the Company, (ii) to hold such information in strict confidence and not to disclose it (or any discussions with the Company) to any person, except as may be required by law, regulation or court order, (iii) not to reproduce or distribute, in whole or in part, (directly or indirectly) any information, (iv) that you are permitted, in accordance with all applicable laws, to receive such information, and (v) that you are solely responsible for your own assessment of the market position of the Company and that you will conduct your own analysis and be solely responsible for forming your own review of the potential future performance of the Company's business.

In this presentation, stands for KTM AG, which, as the owner of the KTM brand, manufactures and/or distributes motorbikes and motorbike accessories under this brand. To be distinguished from this is KTM Fahrrad GmbH, which, as the exclusive licensee, manufactures and/or sells bicycles and bicycle accessories under the KTM brand. KTM AG and KTM Fahrrad GmbH are neither affiliated with each other under corporate law nor intertwined with each other in terms of capital or otherwise. Consequently, PIERER Mobility Group, does not produce or distribute bicycles and bicycle accessories under the KTM brand but under brands such as Husqvarna, GASGAS or FELT.



Table of contents

- 00. PIERER Mobility AG at a glance
- 01. Globalization Continued growth & strong focus on returns
- **02.** Globalization Organic growth leveraged by acquisition & strategic partnerships
- 03. Premium brands
- 04. Innovation The future of PTWs
- **05.** People Development of employees
- 06. Value creation through sustainability
- **07.** Financial Guidance & Outlook
- **08.** Appendix



PIERER Mobility AG at a glance

A global leader in the powered two-wheeler industry

PIERER Mobility AG | Edisonstraße 1, 4600 Wels



GLOBALIZATION

Strategic, continuous growth reinforces our position as a global mobility group.

PEOPLE

"From riders for riders." All of us are united by passion, enthusiasm and performance. It's how we succeed together.

INNOVATION

We're always looking ahead. As a highly innovative company, R&D is a driving force for us – from the racetrack to the street. The result is technology leadership.

FOUR PILLARS OF SUCCESS

BRANDS

We appeal to a wide audience with our strong, global brands. Focused. Differentiated. Consistent. Each with its own distinct brand promise.










THE LEADING EUROPEAN POWERED TWO-WHEELER GROUP



Simplified presentation by areas as of December 2022

100% shareholdings: KTM AG, Husqvarna Motorcycles GmbH, GASGAS Motorcycles GmbH, WP Suspension GmbH; PIERER New Mobility GmbH (with the brands Husqvarna E-Bicycles, GASGAS and FELT); PIERER Innovation GmbH, Avocodo GmbH; 50% shareholding: KISKA GmbH; Other shareholdings: ACstyria Mobilitätscluster GmbH 12.3%; Platin 1483. GmbH 100%, Pierer E-Commerce GmbH 100%



PIERER MOBILITY DNA 30 years in the fast lane.



CONTINUED GROWTH & STRONG FOCUS ON RETURNS

- ~16% sales unit CAGR since 1992 resulting in ~ € 2,437 million revenue in 2022
- EBITDA margin ~ 15% and focus on strong
 FCF generation
- Sustainable avg. FCF of 3-5% of sales volume targeted

ORGANIC GROWPTH LEVERAGED BY ACQUISITION & STRATEGIC PARTNERSHIPS

- Investment in infrastructure
- Expanding motorcycles and (e-)bicycles portfolio and entering new markets
- Establishing and developing global strategic partnerships

INNOVATION – THE FUTURE OF PTWs

- R&D expenses around 8 9% of revenues
- Open to technologies focus on e-drives
 & e-fuels
- E-Mobility sales ~ €175 million in 2022
- ~ 34 % sales CAGR between 2019 2022

PREMIUM BRANDS

- Strong brands secure sustainable profitability and market presence
- Product leadership driving gains in market share

PEOPLE & COMMUNITY

- Employees: ~ 6,100, thereof around 1,200 in R&D
- Strong dealer network with around 6,000 partners

VALUE CREATION THROUGH SUSTAINABILITY

- Thorough sustainability process
 based on materiality analysis
- Environmental Social Governance (ESG) program with relevant focus areas



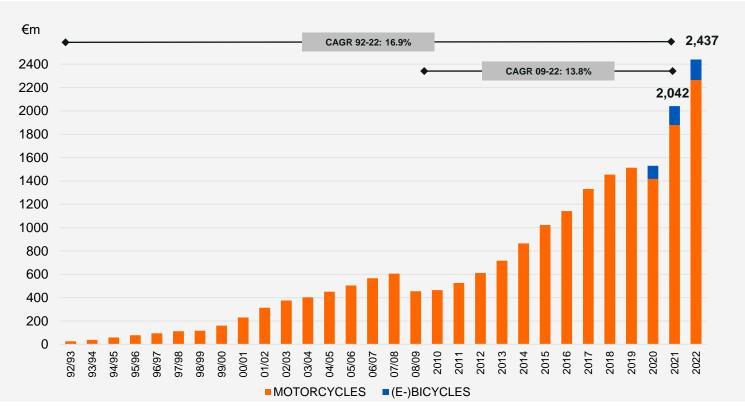
Globalization Continued growth & focus on returns

PIERER Mobility AG | Edisonstraße 1, 4600 Wels



Thirty years of successful track record Motorcycles & E-Bicycles revenues

- Record growth in 2022
- BY 2022 (preliminary) revenue € 2,437 million (+19 % compared to PY)
- Revenue sales more than tripled from 2009 to 2022
- Revenue sales CAGR ~13.8% since 2009

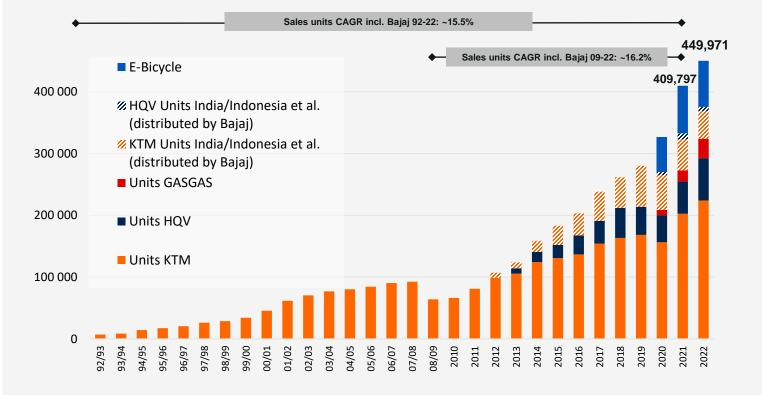




Thirty years of successful track record

Powered two-wheelers (PTW) unit sales


- 449,971 PTWs sold in Business Year 2022
- Further 43,986 non-E-Bicycles sold
- Group market share has quadrupled since 2009
- Motorcycle sales unit CAGR of ~16.2% since 2009
- E-Bicycle target set to quadruple from 2020 to 2025 to >250k units





Motorcycle Wholesales – 2022

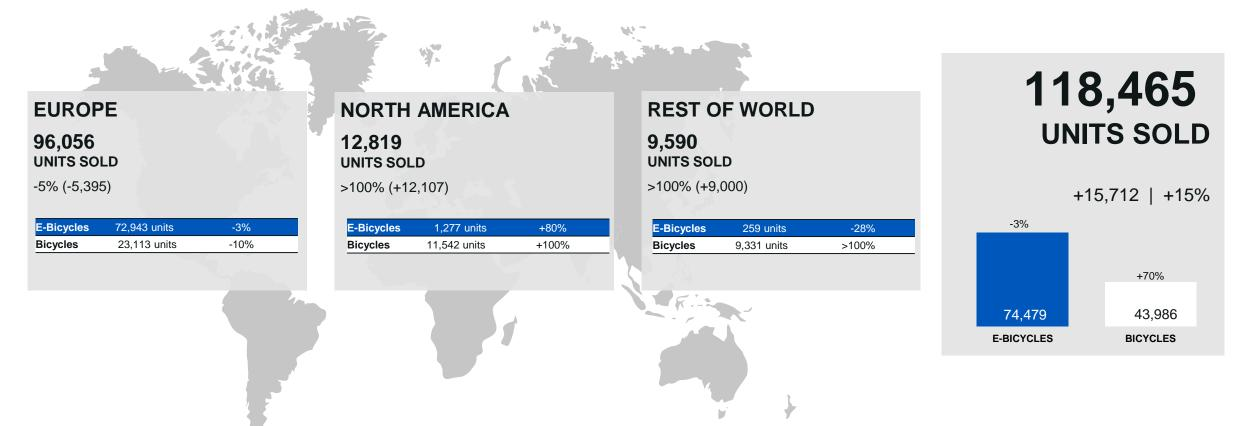
Deliveries to Motorcycle Dealer Network & General Importers



Wholesale (B2B): Sale to Dealer & General Importer Network reflected in P&L | Regions reflect Profit Centers



Bicycle Wholesales – 2022

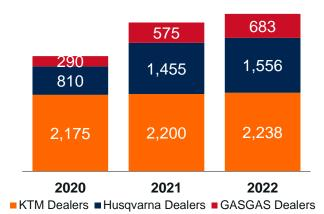


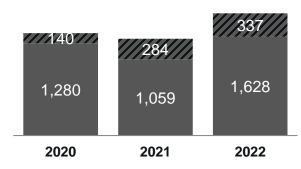
Wholesale (B2B): Sale to Dealer & General Importer Network reflected in P&L | Regions reflect Profit Centers



Business growth driver: dealers

Almost 4,500 motorcycle dealers & nearly 2,000 bicycle dealers





■ Independent Bicycle Dealers ■ Motorcycle Dealers

Note: Chart includes subsidiaries and importer dealers (including India)

~4,480 Motorcycle dealers

- more than 1,300 dual or multi brand dealers
- Europe: ~1,620 dealers
- North America: ~900 dealers
- India/Indonesia: ~1,380 dealers
- ~1,965 Bicycle dealers
- 1,628 independent bicycle dealers
 - 337 motorcycle dealers
 - Focus on premium highperformance dealers



Target: 5,000 motorcycle & 5,000 bicycle dealers, of which 2,000 combined dealers

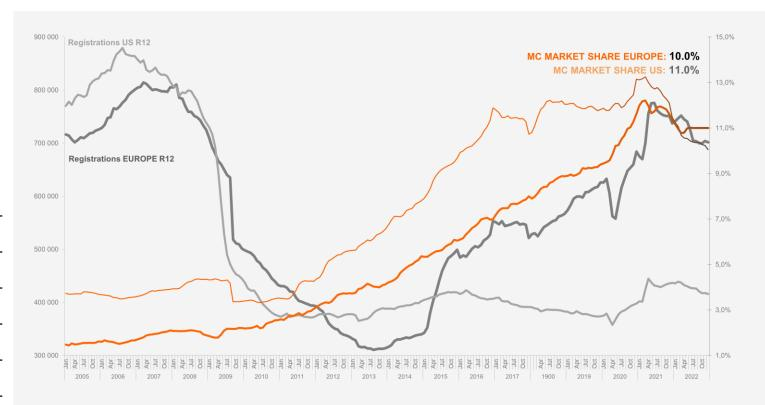


Motorcycle market insights (preliminary) 2022 – Global market development

- Double-digit market shares in EU and US
- Stabilizing market demand for motorcycles

Main Motorcycle Markets (>120cc)

Europe	~730,000 units (-3%)
North America	~470,000 units (-5%)
Australia & New Zealand	~70,000 units (-10%)
India (relevant market)	~ 1,000,000 units (+23%)
China (premium importer market)	~80,000 units (-13%)



Europe (DE, FR, IT, ES, UK, SE, BE, NL, AT, CH, FI, DK, NO, PL, CZ, SK, HU, BALIC, PT): national data providers (w/o MX) | US: MIC (incl. MX) Note: Calculations 12 months rolling| Motorcycles >120cc (excl. ATVs, electric motorcycles and scooters), no P&L impact; India relevant market: S2 & S3 market

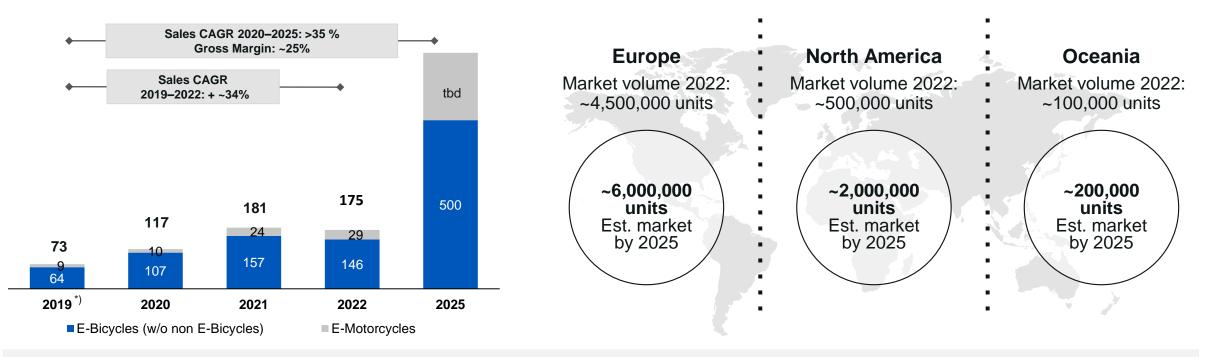


PIERER New Mobility opportunity

Revenues and market opportunity

E-Mobility sales (€m)

Global E-Bicycle market potential



Revenue target: €500 million for electric bicycles by 2025



Globalization Organic growth leveraged by acquisition & strategic partnerships



Strong global partners Strategic partnership with Bajaj

The strong strategic partnership with the Indian Bajaj Group, which was established in 2007, produced 1 million units of KTM and Husqvarna motorcycles until January 2023.

- Further focus on entry-level, 125 to 390 cc street motorcycles
- Development of a common 48-volt electric two-wheeler platform



(January 2023)





Strong global partners Joint venture with CFMOTO

Through the deeper cooperation with partner CFMOTO, sole distributor for KTM in China, additional production facilities and supply chains were established.

- Production hub for KTM entry-level middleclass models (790cc) for global distribution
- Sales projection for 2023: > 25,000 units
- Take-over of distribution for CFMOTO Motorcycles in Europe - Setup of a dedicated dealer network in Europe in two steps

CFMOTO KIM

Production capacity of ~ 50k motorcycles

PIERER Mobility AG | Edisonstraße 1, 4600 Wels



Strong global partners PIERER New Mobility | MAXCOM

- Both partners hold a 50% interest
- Investment volume €40 million in logistics and assembly
- Our goal: expansion of the (E-) bicycle production capacity in Europe (Bulgaria)
- On schedule for commissioning in 2023






Infrastructure Projects KTM NORTH AMERICA

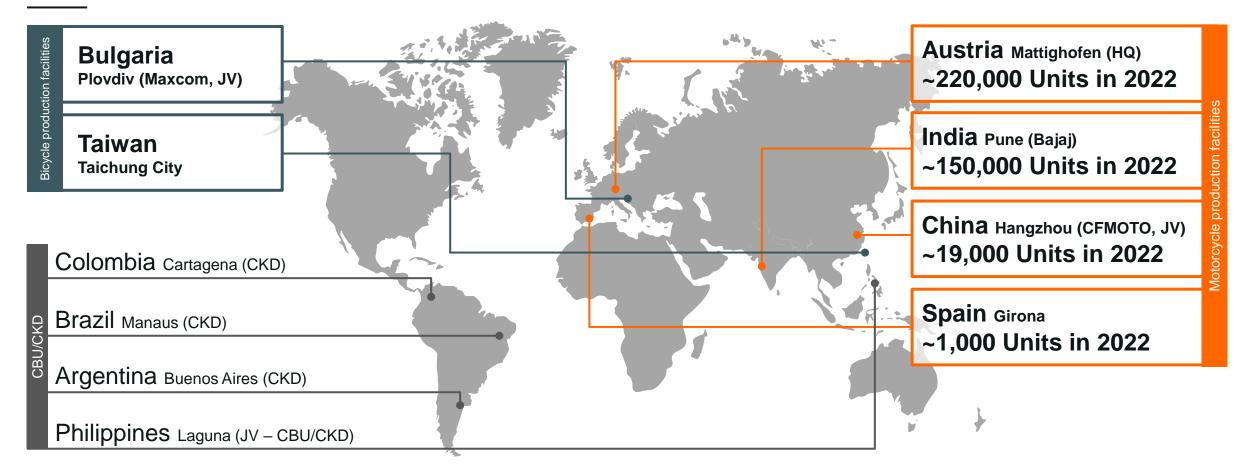
HQ CAMPUS CALIFORNIA, USA

- 8,094 square meters
- More than 13,935 square meters of technical, office, warehouse and racing departments
- € 48.4 million investment
- Opening Q1/2023





Global production facilities





Premium brands



Sharply positioned motorcycle brands





The Racing Brand With Extreme Performance

Purity | Performance | Adventure | Extreme







The Pioneering Brand With Smart Performance

Smart | Progressive | Dynamic | Pure Design







The Vibrant Playful Brand *With Inviting Performance*

Daring | Capable | Vibrant | Inviting





Clearly distinct bicycle brands





The pioneering brand with smart performance

Smart | Progressive | Dynamic | Pure Design





Performance bikes that ignite the fun of two-wheeled action!

Daring | Capable | Vibrant | Inviting





The radical brand with an obsession for speed

Fast | Competitive | Accomplished | Instinctive



FOR **PIONEERS**

GET

GAS!

ON THE





MV Agusta

Luxury sport motorcycle brand made in Italy since 1945

- Acquisition of a 25.1% stake in MV Agusta Motor
 S.p.A by way of a capital increase in November 2022
- Setup of MV Agusta Services s.r.l. to manage purchasing and supply chain
- Distribution of MV Agusta motorcycles globally



PIERER MOBILITY AG

04.

................


Innovation The future of PTWs



Right vehicle, right place, right energy carrier Openness to different technologies



- Urban environments with rather limited speed and short distances can benefit from electric powertrains
- For vehicles up to around 250ccm, we will continue to develop a variety of products with **low-voltage electric drives** (48-volt)
- Member of Swappable Battery Motorcycle Consortium (SBMC) to accelerate the development and deployment of swappable battery systems and technical standards towards open standardization



- In market segments that are difficult to electrify, it needs other approaches to finding solutions based on **combustion engines**
- For vehicles as of 250ccm, with higher performance and distance requirements, electrification – apart from a few niche products – is not a suitable mass alternative; lack of energy density
- E-fuels can be a gamechanger for
 - operating existing fleets in a carbon-neutral way
 - generating efficiency advantages in new engines (e.g., reduction of fuel consumption)



Product development centers

~1,200 employees

Research & Development center (Mattighofen, Munderfing, Austria)

- Competence center for design, development and testing of complete vehicles (ICE powered), design engineering of components (E/E, metal structures, plastic) and suspension components.
- Prototype production facilities for exhaust and frame components
- Extensive capabilities regarding testbenches (engine and chassis dyno, fatigue strength)
- Facility on ~24.000 square meters floor space, ~750 employees

KISKA design studios & E-Mobility research & development center (Anif, Austria & Munich, Germany)

- Competence centers for product development, engineering, design and SPM, E-drivetrain and E-products
- High-profile industry experts
- Kiska & E-Mobility Center: ~400 employees, 35 nations / ~20,000 square meters floor space
- Munich: ~500 square meters, ~10 employees, 6 nations

Cero research & development center (Barcelona, Spain)

- E-Mobility, bicycle, design and engineering
- 12+ years of bicycle and motorcycle development knowledge
- ~2600 square meters, 90 employees









05.

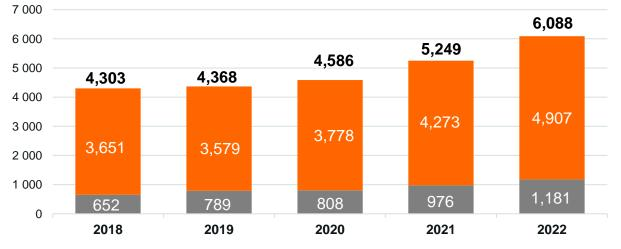
People Development of employees



Development of employees As of 31.12.2022

Key Facts

- 6,088 employees (of which approx. 5,000 in Austria), incl. around 200 apprentices
- Increase by 839 staff in 2022 (compared to 5,249 in 2022)
- High-quality approach in apprentice training investment of € 2.5 million in our training workshop







PIERER Mobility AG | Edisonstraße 1, 4600 Wels



Value creation through sustainability



Sustainability highlights 2022 Key figures

161 €M Invested in product development	79.59 G/KM Fleet emissions ¹⁾	19.1% Unit sales Electrified Two- wheelers ²⁾	2.8 €M Invested in further education of employees	10.4 Lost time Frequency injury rate ³⁾
80% Procurement volume within europe For series production	23.2 €M Invested in alternative drive technologies	Compliance cases, incidents with fine or penalty After recalls 0	98.1% Renewable Energy Share ⁴⁾	-38.0% Residual waste ⁵⁾

1) Reduction in energy demand for products (motorcycles, excl. e-bicycles): Ø Emission in g/km; 2) Calculated from the units of e-motorcycles, e-bicycles and electric balance bikes sold (number of units). 3) Rate excl. temporary workers; The LTIFR is the number of lost-time injuries (of at least one workday) per million hours worked. 4) Electricity and district heating at the main company and production sites of KTM AG and PIERER Mobility AG. 5) Reduction compared to the reference year 2019, calculated with waste quantity from the KTM Group's manufacturing sites in Mattighofen and Munderfing (Austria).

PIERER Mobility AG | Edisonstraße 1, 4600 Wels

32



Sustainability activities and goals 2022



- First steps into carbon footprint analysis for products and components
- Carbon emission analysis and improvements in logistics
- New process for materiality analysis
- Beginning of a project to reinforce the ESG strategy
- Further expansion of waste management
- Expansion of apprenticeship and internal employee training and development



- Reinforce ESG strategy including strategic ESG goals
- Expand carbon emission/footprint database (esp. Scope 3)
- Energy Ring: Increased use of renewable solar power
- Increase share of verified series suppliers to 80% on the ESG platform
- Technology openness on the drive concepts
- Attract more women to technical professions, increase proportion of female employees



07

KIM

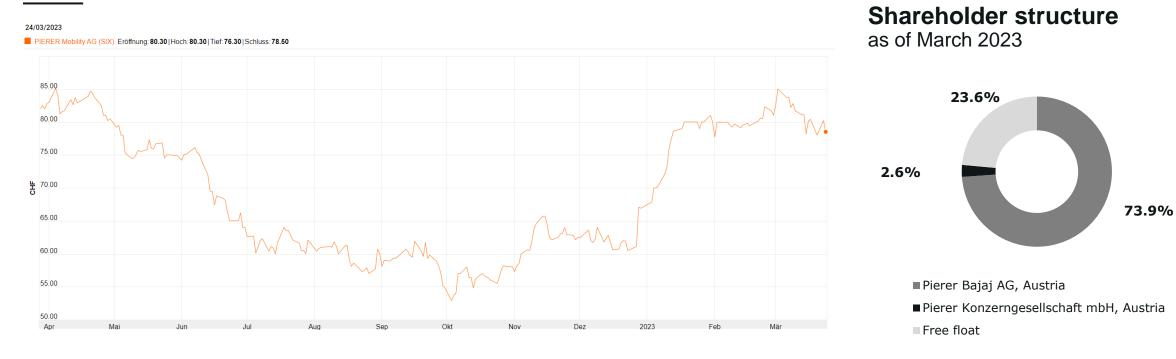
RC BL

FIRELU PER

FINANCIALS & GUIDANCE



PERFORMANCE OF THE PMAG SHARE March 28, 2022 – March 24, 2023



- Listings: On the prime market, the top segment of the Vienna Stock Exchange since March 1, 2022, in Zurich primary listing in the International Reporting Standard of the SIX Swiss Exchange since November 14, 2016.
- Listed in the SPI ESG / SPI ESG Weighted Index of the SIX Swiss Exchange and in the ATX Global Players Index of the Vienna Stock Exchange since September 19, 2022.

Share chart PMAG - Source: SIX Swiss Exchange (©Euroland.com, pierermobility.com/en/investor-relations/overview). Calculation market cap - Source: SIX Swiss Exchange (six-group.com/de/products-services/the-swiss-stock-exchange/market-data/shares/share-explorer/share-details.AT0000KTMI02CHF4.html#/). Ticker: PMAG I Reuters: PMAG:S I Bloomberg: PMAG SE CHF 2,653 M

CHF 78.50

33,796,535 shares

Number of shares:

Closing price 03/24/2023:

Market cap:



FINANCIALS CONSOLIDATED PROFIT & LOSS FIGURES UNDER IFRS

in €m	2020	2021	2022	∆ 2021/22	1
Revenues	1,530.4	2,041.7	2,437.2	+19.4%	1
EBITDA	233.5	332.2	381.1	+14.7%	2
EBIT	107.2	193.5	235.3	+21.6%	2
Earnings	69.5	142.9	170.6	+19.4%	
Earnings after minorities*)	34.9	82.5	169.9	> 100%	3
EBITDA margin	15.3%	16.3%	15.6%	-0.7ppts	
EBIT margin	7.0%	9.5%	9.7%	+0.2ppts	2
Employees (Headcount)	4,586	5,249	6,088	+16.0%	4

- Despite difficult economic market environment (supply bottlenecks, China's strict zero-COVID-19 policy, Ukraine war), again record revenue was achieved (+ € 396 million)
- Growth was especially strong in North America
- 2022: 47% of revenues in Europe (2021: 56%)
 33% of revenues in North America (2021: 23%)
- Driven by high demand for PTWs and an active management of the challenges in the supply chains, a record operating result was achieved
 - EBIT margin of 9.7% is at the upper end of the guidance range
- Effect of simplification of the shareholding structure with Bajaj in October 2021 was fully reflected in 2022
- Earnings after minorities almost 100% of total earnings
- Further increase in headcount: +839 employees
 - Apprentices campaign: PIERER Mobility AG is currently training around 200 apprentices
- Around 1,200 of the total employees work in R&D (20% of workforce)



FINANCIALS BUSINESS SEGMENTS UNDER IFRS

	2022			
in €m	GROUP	MOTORCYCLES	BICYCLES	OTHERS
Revenues	2,437.2	2,262.5	171.2	3.5 1
EBITDA	381.1	381.2	6.5	-6.6 2
EBIT	235.3	241.0	2.5	-8.3 2
Earnings	170.6	179.9	0.6	-9.9
EBITDA margin	15.6%	16.8%	3.8%	-
EBIT margin	9.7%	10.7%	1.4%	- 3

- Motorcycles segment revenues in 2022 increased by around € 386 million vs. 2021 (+21%)
- Bicycles segment revenues (+€ 8 million), only slightly over the previous year mainly due to supply chain shortage clear under budget

 Sales split 2022: 375,492 motorcycles (+13%) 74,479 e-bicycles (-3%) 43,986 bicycles (+70%)

- Motorcycles division was able to achieve an operating result significantly above the previous year's level (EBIT € +48 million)
- Bicycles Division, operating result was below the previous year's values (EBIT € -4.5 million)
- Motorcycles: EBIT margin >10% and EBITDA margin >16%
- **Bicycles:** EBIT margin below 2021 and budget due to supply shortage in den e-bicycle segment. Target to achieve motorcycles range between 8 and 10% still valid.



FINANCIALS

CONSOLIDATED BALANCE SHEET AND CASH FLOW FIGURES UNDER IFRS

in €m	2020	2021	2022	∆ 2021/22	
Balance sheet total	1,686.0	2,033.7	2,550.6	+25.4%	1
Equity	654.1	765.6	914.4	+19.4%	2
Total interest-bearing debt	530.7	563.4	535.3	-5.0%	-
	404 5	100 5	400 7	40.40	
Working capital employed	181.5	160.5	186.7	+16.4%	3
Net debt	312.4	189.9	256.5	+35.1%	_
					_
Equity ratio	38.8%	37.6%	35.8%	-1.8ppts	2
Working capital employed as % of sales	11.9%	7.9%	7.7%	-0.2ppts	
Gearing	47.8%	24.8%	28.1%	+3.3ppts	4
Net debt / EBITDA	1.3x	0.6x	0.7x	+0.1x	4
in €m	2020	2021	2022	∆ 2021/22	-
Free Cash flow	165.8	172.2	-2.8	< 100%	5
Capex ¹⁾	-150.2	-178.5	-267.5	-49.9%	6
Capex right-of-use/Leasing (IFRS 16)	-19.5	-24.6	-25.9	-5.1%	
Cash flow from investing activities	-147.0	-195.1	-283.1	-45.1%	_
Depreciation	126.3	138.7	145.9	+5.2%	-

1) Additions of property, plant & equipment (PP&E) and intangible assets according to the fixed assets schedule (excl. right-of-use additions - IFRS 16 leasing)

- Inventory level of € 654 million (2021: € 405 million) and accounts receivables of € 270 million (2021: € 151 million) leads to prolongation of balance sheet total due to working capital management, working capital employed only increased € 26 million
- Equity increased as a result of the positive results
 - Equity ratio reduced to 35.8% due to balance sheet extension
- Working capital management: Increase of working capital employed slightly below increase of turnover
- Financial key ratios stable at top level
- Free cash flow 2020-2022 is € 335 million. Three years average of
 5.6% above the sustainable target of 3-5% of revenues.
- Capex driven by R&D to support high innovation rate

Agusta

 Increase of PP&E investments in 2022 due to the construction of a new headquarters for KTM North America.

Others: includes acquired stake of MV

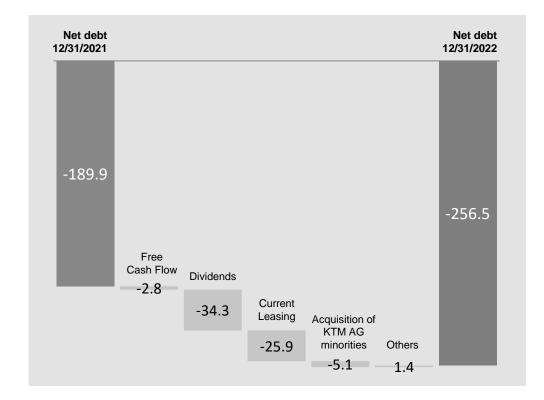


PIERER Mobility AG | Edisonstraße 1, 4600 Wels



FINANCIALS FREE CASH FLOW AND NET DEBT ANALYSIS

FREE CASH FLOW - in €m	2021	2022	∆ 2021/22
EBITDA	332.2	381.1	48.9
(+) Interest receipts and (-) payments	-9.1	-13.9	-4.8
(-) Taxes	-31.0	-43.8	-12.8
(+) Non-cash expenses and (-) income	7.0	-24.4	-31.4
Gross Cash Flow	299.1	299.1	0.0
+ / - Change Working Capital employed	17.1	-50.8	-67.9
+ / - Change Non-Working Capital	51.2	32.1	-19.1
Cash Flow operating activity	367.4	280.3	-87.1
Cash Flow investing activity	-195.1	-283.1	-88.0
FREE CASH FLOW	172.2	-2.8	-175.0
in % of revenue	8.4%	-0.1%	





FINANCIAL GUIDANCE 2023 POSITIVE OUTLOOK

	OUTLOOK 2023	KEY FIGURES 2022	KEY FIGURES 2021	KEY FIGURES 2020
Revenues in €m/ Revenue growth in %	6 – 10 %	2,437.2	2,041.7	1,530.4
EBIT margin	8 – 10%	9.7%	9.5%	7.0%
EBITDA margin			16.3%	15.3%





MANAGEMENT TEAM & CONTACT DETAILS

PIERER Mobility AG



Stefan Pierer CEO



Friedrich Roithner CFO



Hubert Trunkenpolz Member of the Executive Board







Michaela Friepess

Member of the Supervisory Board

CONTACT DETAILS

PIERER Mobility AG

Edisonstrasse 1 4600 Wels Austria www.pierermobility.com

Melinda Busáné Bellér, Investor Relations

E-Mail: ir@pierermobility.com +43 (1) 533 1 433 - 70 Phone:

Elisabeth Gritzner, Corporate Communication

E-Mail: media@pierermobility.com



Appendix Data sources for motorcycle market information and intelligence

Sources by market		
Europe	Reported countries: Data source: Motorcycles:	DE, FR, IT, ES, UK, SE, BE, NL, AT, CH, FI, NO, BALTIC National data providers >120cc & electric, no MX available
North America	Data source: Motorcycles:	MIC (US), MMIC (CA) >120cc, incl. MX
South Africa	Data source: Motorcycles:	eNaTis >120cc, incl. MX
Australia / New Zealand	Data source: Motorcycles:	ERG >120cc, incl. MX
India	Data source: Premium motorcycles:	Bajaj Market Intelligence S2 + S3 Segment